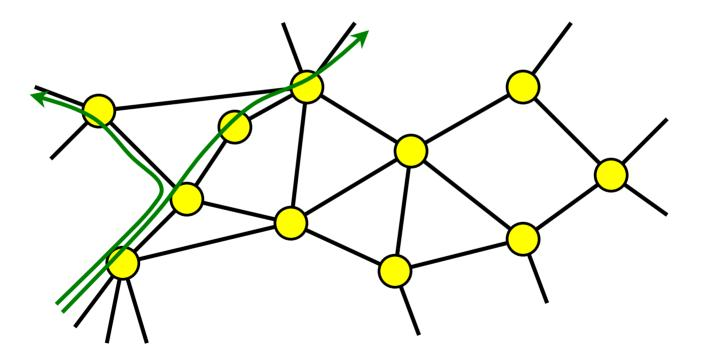


Information, Gravity, and Traffic Matrices

Yin Zhang, Matthew Roughan, Albert Greenberg, Nick Duffield, David Donoho

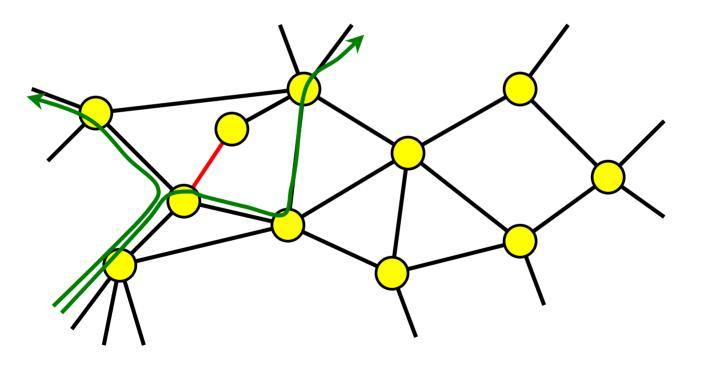
Problem

Have link traffic measurements Want to know demands from source to destination



Example App: reliability analysis

Under a link failure, routes change want to find an invariant



Outline

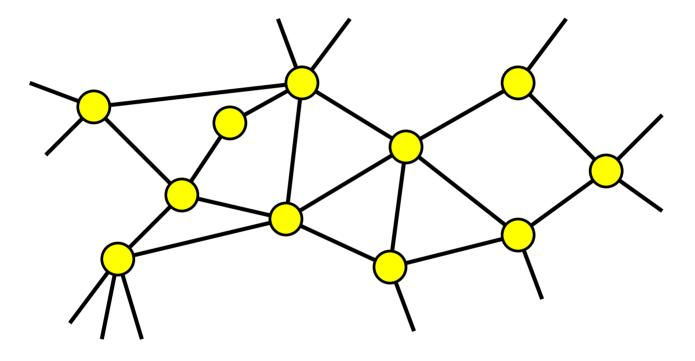
Part I: What do we have to work with - data sources

- SNMP traffic data
- Netflow, packet traces
- Topology, routing and configuration
- Part II:Algorithms
 - Gravity models
 - Tomography
 - Combination and information theor
- Part III: Applications
 - Network Reliability analysis
 - Capacity planning
 - Routing optimization (and traffic engineering in general)

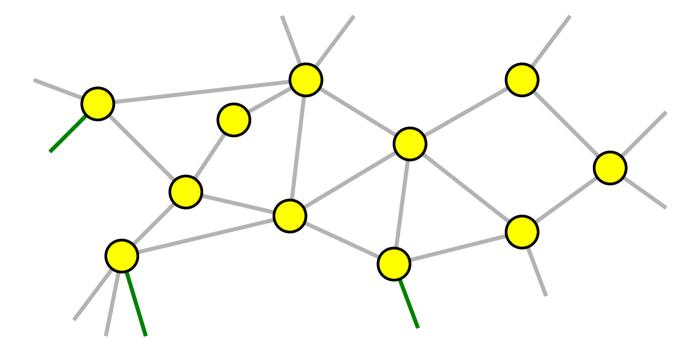


Part I: Data Sources





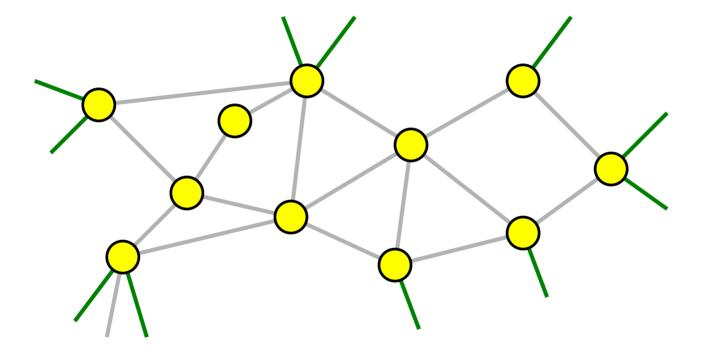
Data Availability - packet traces



Packet traces limited availability – like a high zoom snap shot

- special equipment needed (O&M expensive even if box is cheap)
- lower speed interfaces (only recently OC48 available, only just OC192)
- huge amount of data generated

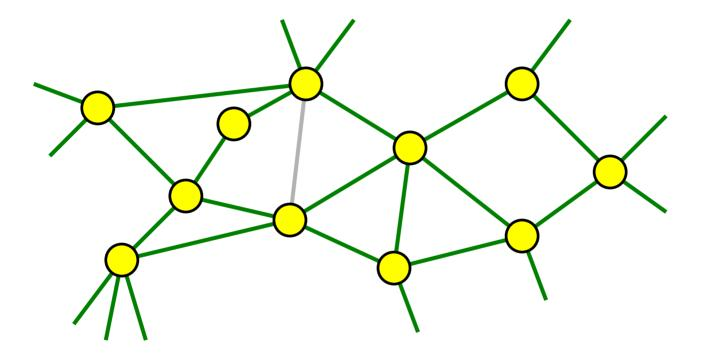
Data Availability - flow level data



Flow level data not available everywhere – like a home movie of the network

- historically poor vendor support (from some vendors)
- large volume of data (1:100 compared to traffic)
- feature interaction/performance impact

Data Availability - SNMP



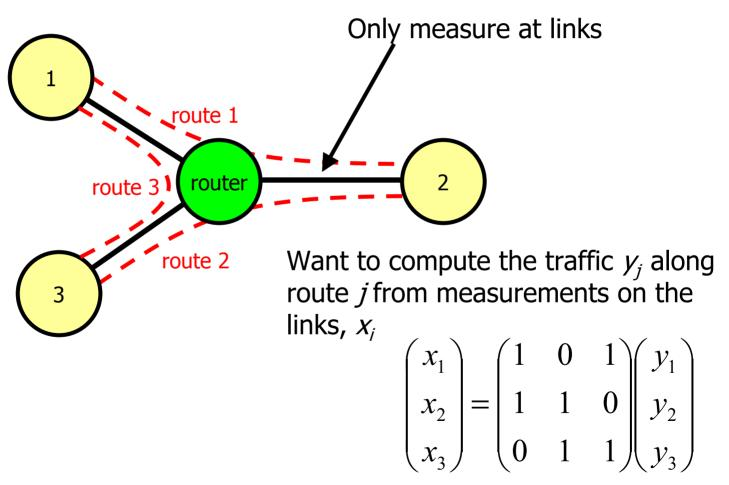
SNMP traffic data – like a time lapse panorama

- MIB II (including IfInOctets/IfOutOctets) is available almost everywhere
- manageable volume of data (but poor quality)
- no significant impact on router performance

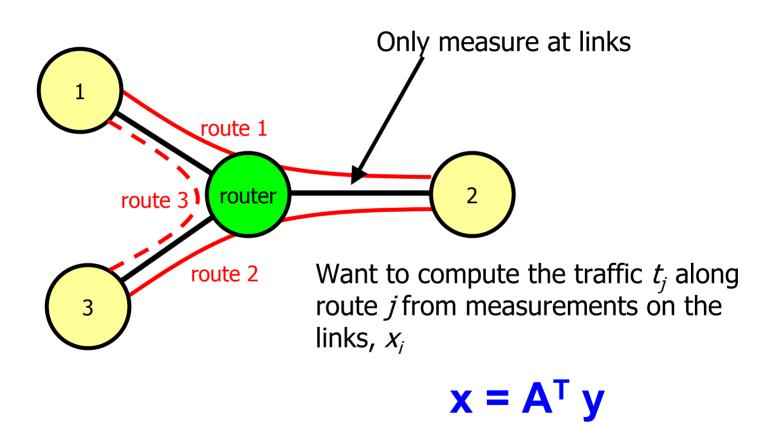


Part II: Algorithms



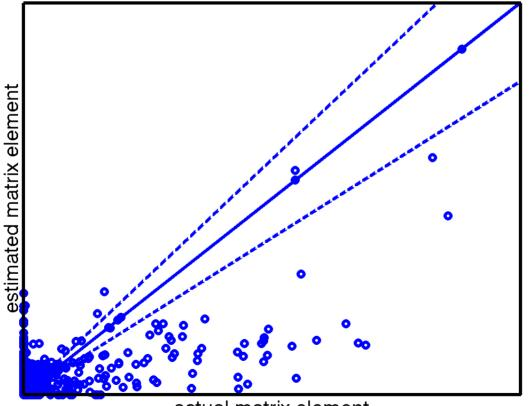






Naive approach

In real networks the problem is highly under-constrained



actual matrix element

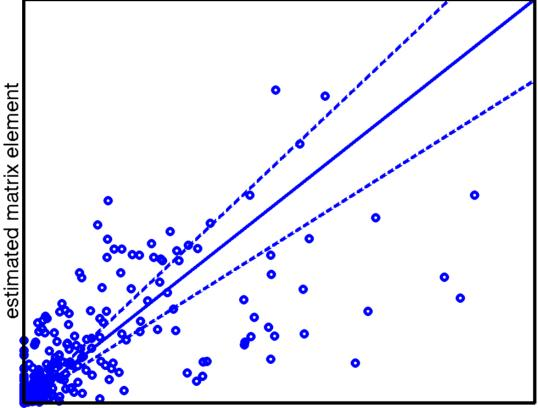
Gravity Model

Assume traffic between sites is proportional to traffic at each site

 $y_1 \propto x_1 x_2$ $y_2 \propto x_2 x_3$ $y_3 \propto x_1 x_3$

- Assumes there is no systematic difference between traffic in LA and NY
 - Only the total volume matters
 - Could include a distance term, but locality of information is not as important in the Internet as in other networks

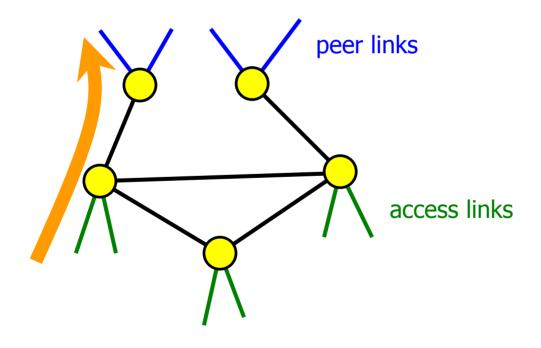
Simple gravity model



actual matrix element

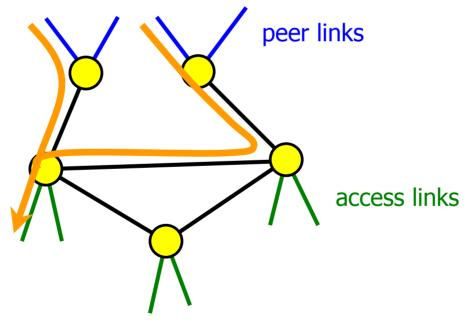
Generalized gravity model

- Internet routing is asymmetric
- A provider can control exit points for traffic going to peer networks

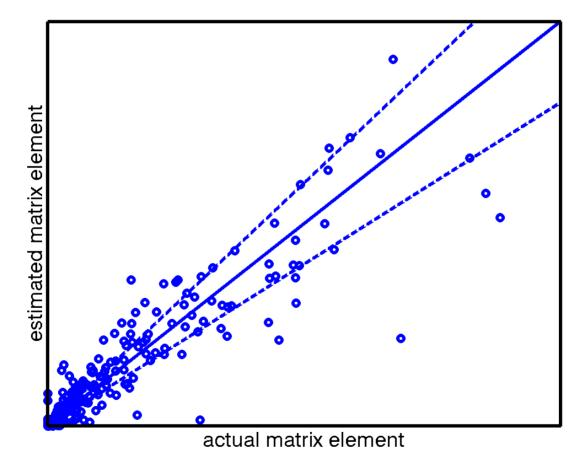


Generalized gravity model

- Internet routing is asymmetric
- A provider can control exit points for traffic going to peer networks
- Have much less control of where traffic enters

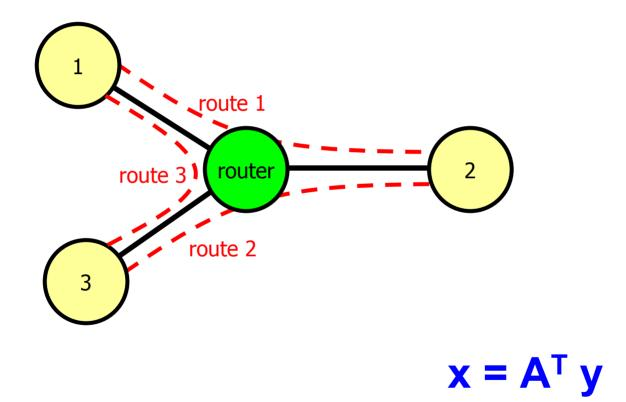


Generalized gravity model



Tomographic approach

Solve the constraints



Direct Tomographic approach

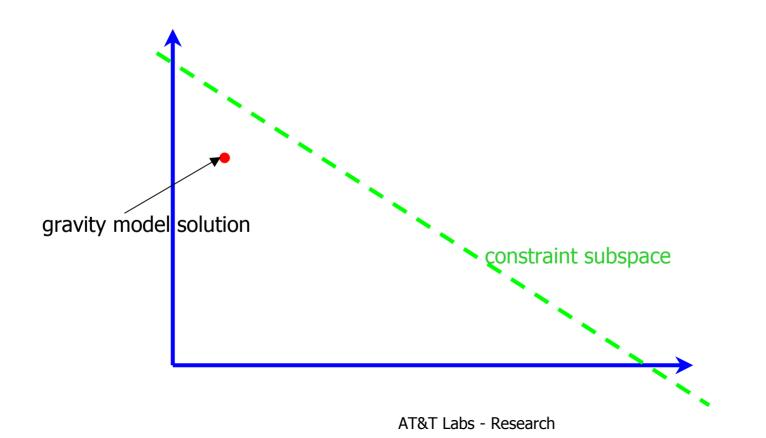
- Under-constrained problem
- Find additional constraints
- Use a model to do so
 - Typical approach is to use higher order statistics of the traffic to find additional constraints

Disadvantage

- Complex algorithm doesn't scale
 - ~1000 routers
 - Can reduce size of problem (by looking at the core)
 - Still orders more routers than PoPs
- Model may not be correct -> result in problems
- Alternative: use the gravity model

Combining gravity model and tomography

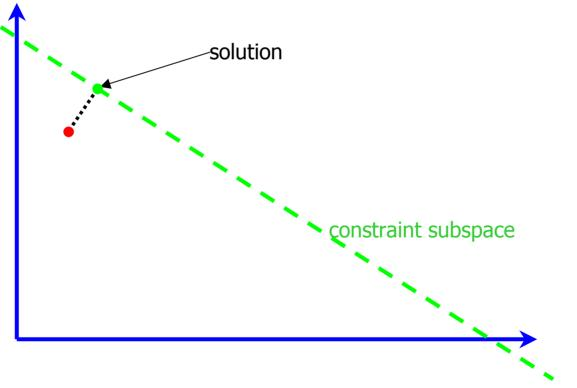
In general the aren't enough constraintsConstraints give a subspace of possible solutions



Solution

Find a solution which

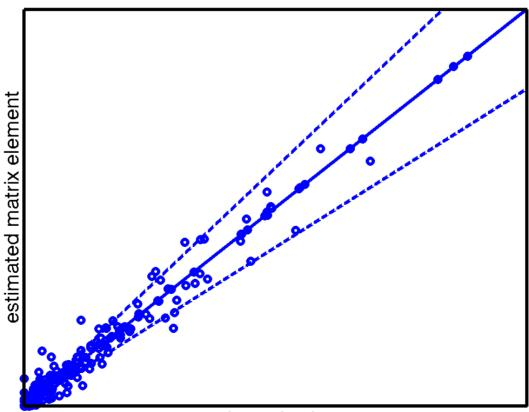
- Satisfies the constraint
- Is close to the gravity model (in some sense)



Validation

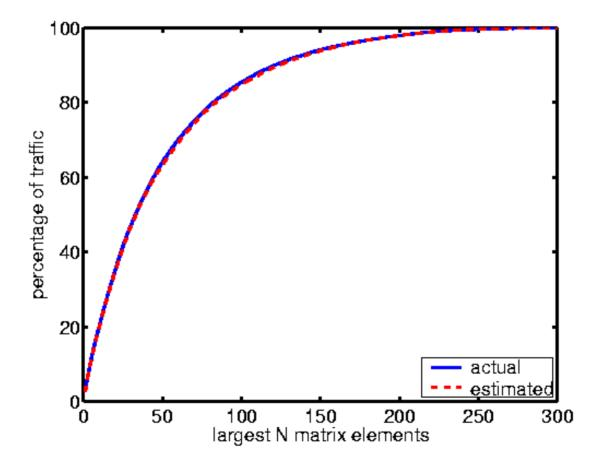
- Results good: ±20% bounds for larger flows
- Observables even better
- Robust

Fast

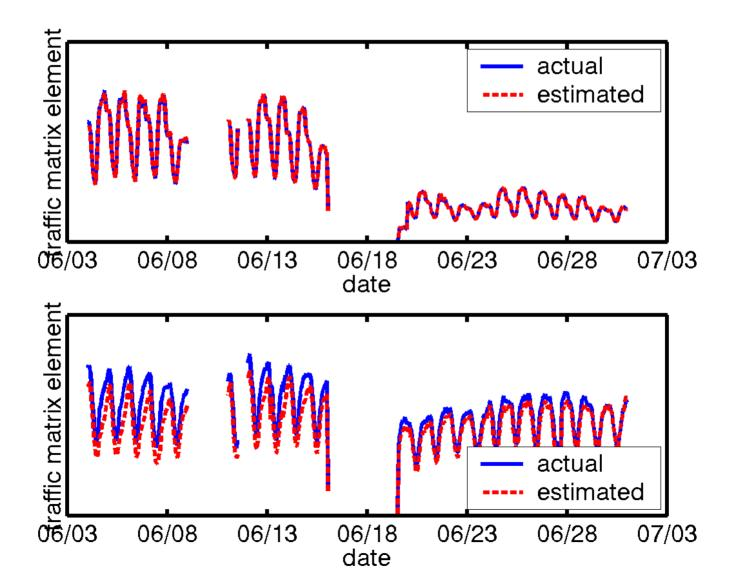


actual matrix element

Distribution of flow sizes



Estimates over time



25

Information Theory

natural relationship to information theory

- Max entropy:
 - maximize uncertainty given a set of constraints
- Minimum Mutual Information:
 - minimize the mutual information between source and destination
- No information
 - The minimum is independence of source and destination
 - P(S,D) = p(S) p(D)
 - P(D|S) = P(D)
 - actually this corresponds to the gravity model
 - Add tomographic constraints:
 - Including additional information as constraints
 - Natural algorithm is one that minimizes the Kullback-Liebler information number of the P(S,D) with respect to P(S) P(D)
 - Max relative entropy (relative to independence)

provides a natural distance for us in the previous algorithm

• Quadratic distances are a linear approximation to the KL distance AT&T Labs - Research



- Gravity model = independence of source and destination
 - Generalized gravity model = independence conditional on class of the source and destination
 - Can now rigorously derive this model
- There is a natural distance metric for this problem
- The solution can now be seen as showing "how far" we are from the gravity model in a probabilistic sense
- We can quantify the distance of the solution from any particular model – e.g. general vs simple gravity model
 - Provides a direct method for testing quality of priors, independent of algorithm used to get solution
 - For example, choice model prior used by SprintLab
- We know how to add in additional information rigourously
 - Isolated netflow
 - Local traffic matrices



Part III: Applications

Existing Applications

Network Reliability Analysis

- Consider the link loads in the network under failure
- Allows "what if" type questions to be asked about link failures (and span, or router failures)
- Allows comprehensive analysis of network risks
 - What is the link most under threat of overload under likely failure scenarios
- Used in Planned Cable Intrusions (PCIs)

Capacity planning

- Results have been used in backbone capacity planning
 - Since Oct 2002 (in conjunction with other data)

Routing optimization

Used with OSPF optimization

- Get within 6% of OSPF optimum using true TM
- Get within 12% of absolute best (e.g. using MPLS)

Has been used on a more limited basis, in connection with reliability analysis

- OSPF weights computed by trial and error
- Aim: prevent negative impact from failures
 - Concern in 2002 over three large links in a shared risk group

Conclusion

Nice algorithm

- Connection with transport theory
- Connection with information theory

Practical applications

- Network reliability
- Capacity planning
- Routing optimization

To Do

- Build better prior models
- Study the traffic matrices themselves
- Point-to-multipoint traffic matrices
- Other applications
 - Anomaly detection



Netflow Measurements

Detailed IP flow measurements

- Flow defined by
 - Source, Destination IP,
 - Source, Destination Port,
 - Protocol,
 - | Time
- Statistics about flows
 - Bytes, Packets, Start time, End time, etc.
- Enough information to get traffic matrix
- Semi-standard router feature
 - Cisco, Juniper, etc.
 - not always well supported
 - potential performance impact on router
 - Huge amount of data (500GB/day)

SNMP

Pro

- Comparatively simple
- Relatively low volume
- It is used already (lots of historical data)

Con

- Data quality an issue with any data source
 - Ambiguous
 - Missing data
 - Irregular sampling
- Octets counters only tell you link utilizations
 - | Hard to get a traffic matrix
 - Can't tell what type of traffic
 - Can't easily detect DoS, or other unusual events
- Coarse time scale (>1 minute typically; 5 min in our case)

Topology and configuration

Router configurations

- Based on downloaded router configurations, every 24 hours
 - Links/interfaces
 - Location (to and from)
 - Function (peering, customer, backbone, ...)
 - OSPF weights and areas
 - BGP configurations
- Routing
 - Forwarding tables
 - BGP (table dumps and route monitor)
 - OSPF table dumps
- Routing simulations
 - Simulate IGP and BGP to get routing matrices



Validation

Some Approaches

Look at a real network

- Get SNMP from links
- Get Netflow to generate a traffic matrix
- Compare algorithm results with "ground truth"
- Problems:
 - Hard to get Netflow along whole edge of network
 - If we had this, then we wouldn't need SNMP approach
 - Actually pretty hard to match up data
 - Is the problem in your data: SNMP, Netflow, routing, ...

Simulation

- Simulate and compare
- Problems
 - How to generate realistic traffic matrices
 - How to generate realistic network
 - How to generate realistic routing
 - Danger of generating exactly what you put in

Our method

- We have netflow around part of the edge (currently)
- We can generate a partial traffic matrix (hourly)
 - Won't match traffic measured from SNMP on links
- Can use the routing and partial traffic matrix to simulate the SNMP measurements you would get
- Then solve inverse problem
- Advantage
 - Realistic network, routing, and traffic
 - Comparison is direct, we know errors are due to algorithm not errors in the data