

Navigating a Flexible Federal Career

A look at women in the federal workplace





12 March 2021

Warm Up



What's Your Cover Story?

• What kind of work environment are you looking for?

How will co-workers describe your workplace?

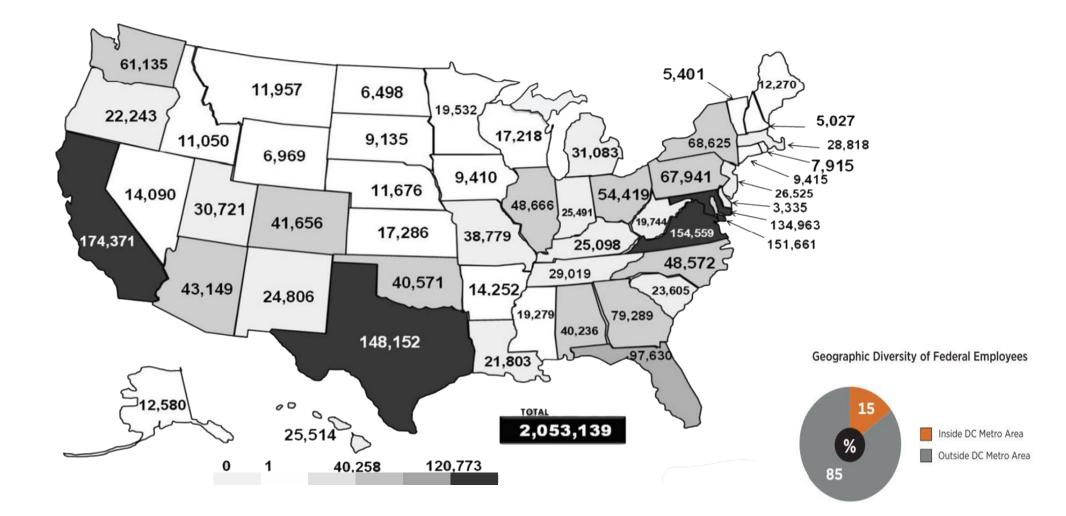
• How will it feel to work here?

INSIDE: Worldwide recognition for a global workforce Give back to your staff with branded incentives

Inspired People. Outstanding Results.

YUU

The Open-Concept




A Distributed Workforce



Women

In the Federal Workforce



897,892 women employed in the government account for **44%** of our total workforce.

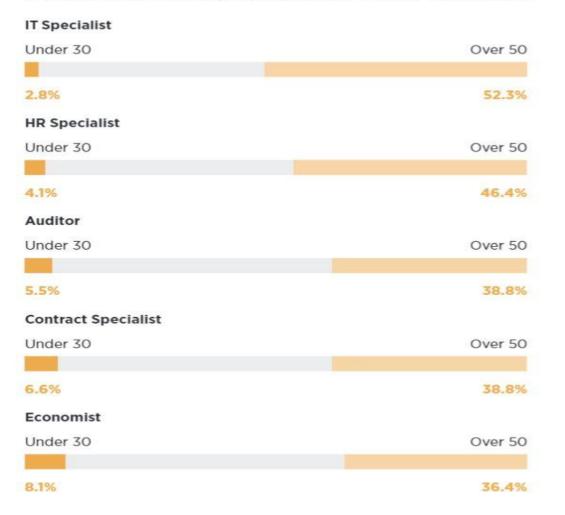
16,163 Women Hired between 2012 and 2015 PATHWAYS PROGRAMS Looking for a Federal Career? Explore our Top 6 Mission Critical Occupations:

STEM (Science, Technology, Engineering and Math) Cyber Security/IT Economist Contract Specialist Auditor Human Resources

Leading A Distributed Workforce

Endless Career Opportunities

Age of Federal Employees in Mission-Critical Occupations







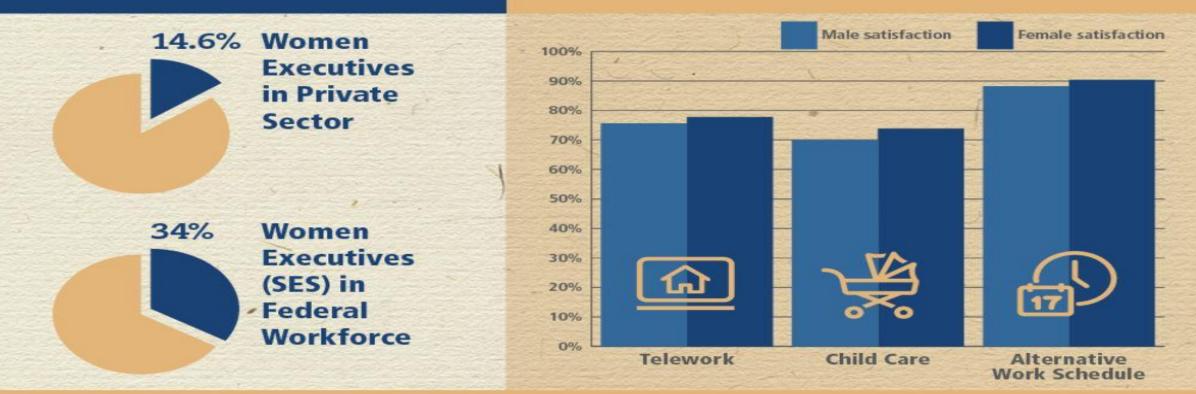
Bracing for Future Possibilities And the Future of Work



Flexibilities At Work

LEADERSHIP

WORKPLACE FLEXIBILITIES





Our work-life policies are continually evolving to make the balance of caring for families and pursuing a career complementary, rather than contradictory.

A closer look

Addressing the Pay Gap



Women In the Federal Workforce

The U.S. Government continues to make strides in narrowing the gender pay gap.

-- The gender pay gap for the Federal Government's civilian white-collar workforce is **smaller** than the national gender pay gap.

Nationally, women make \$0.79/\$1 compared to men (2014).

In the Federal Government, women in white collar jobs make \$0.89/\$1.00 compared to men (2015).

Senior Executive Service women are paid equally with their male counterparts (2015).



THANK YOU

Mika J. Cross

Mika_Cross

in worklifechampionoftheuniverse

strategicworking@gmail.com

